Fireclay Sink Buying Guide



TURNER HASTINGS



Welcome!

Welcome to our comprehensive guide to fireclay sinks! Whether you're renovating your kitchen or simply looking to add timeless elegance to your home, trying to choose the perfect fireclay sink can be overwhelming.

In this guide, we'll explore everything you need to know about these iconic fixtures, from their installation method and design features to considerations for the right accessories to complement your space. Join us as we delve into the world of fireclay sinks and discover how they can enhance both the functionality and aesthetic appeal of your kitchen.

INSTALLATION METHOD



This means the front shows

Pros:

Purely aesthetics. It really makes a statement in your kitchen.

Cons:

The sink itself is more expensive than undermount. Why? Undermount sinks are not glazed on the outside as it is hidden under the benchtop and behind cabinetry.



This means the benchtop sits on top


Pros:

Maximises bench space and has a neat, streamline look.

Also makes wiping scraps off the bench into the sink a breeze.

Cons:

A shelf must be installed under the sink to support the weight of it, which can take up under-sink space. This is also an expensive installation method as the stone edge has to be polished around the edge of the sink.



This has a rim sitting above the benchtop

Pros:


Perfect for timber or laminate benchtops so the exposed benchtop edge is covered by the rim of the sink.

Also, the cheapest installation method.

Cons:

It makes wiping scraps off the bench hard because the sink rim is in the way. Also takes up more bench space than the undermount method.

COLOUR



Pure warm white (not bright/ blueish hue). High gloss smooth shiny finish.



Pure warm white (not bright/ blueish hue). Flat satin matte finish.

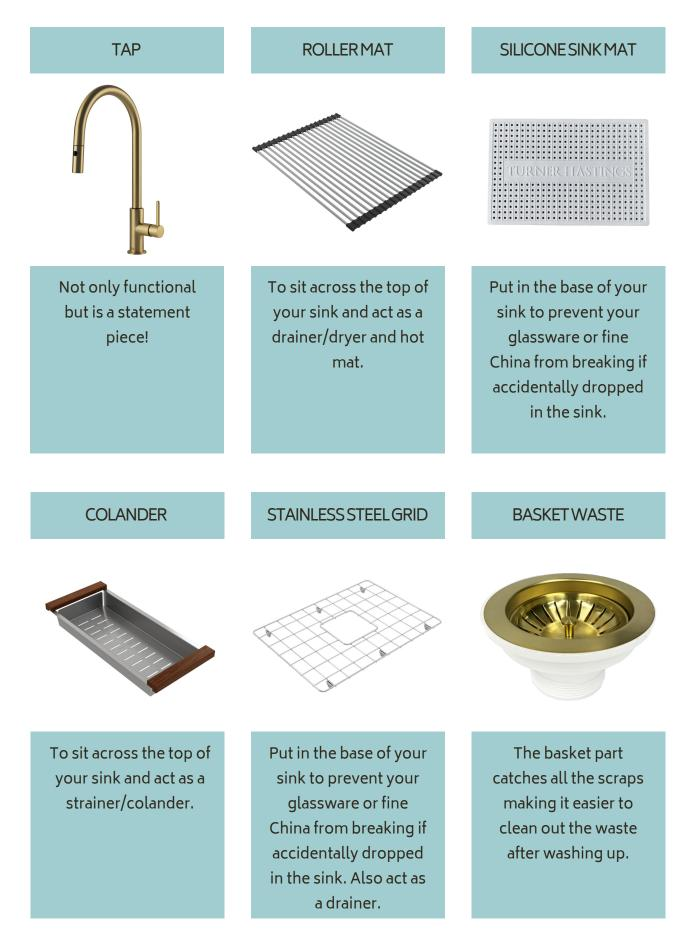


Pure black, no light specs. Richer black than granite.



Matte grey with slight varied grey specs to mimic concrete.

WHAT TO ADD





Thank you!

We have our sinks on display in showrooms across Australia, if you'd like to have a look and feel before making the purchase.

Contact our friendly team on <u>service@turnerhastings.com.au</u> or <u>1300 00 2284</u> and we'll be glad to assist you with any queries you may have.

Otherwise, find a local retailer via the following link and make the purchase of your perfect sink!

www.turnerhastings.com.au/retailers